

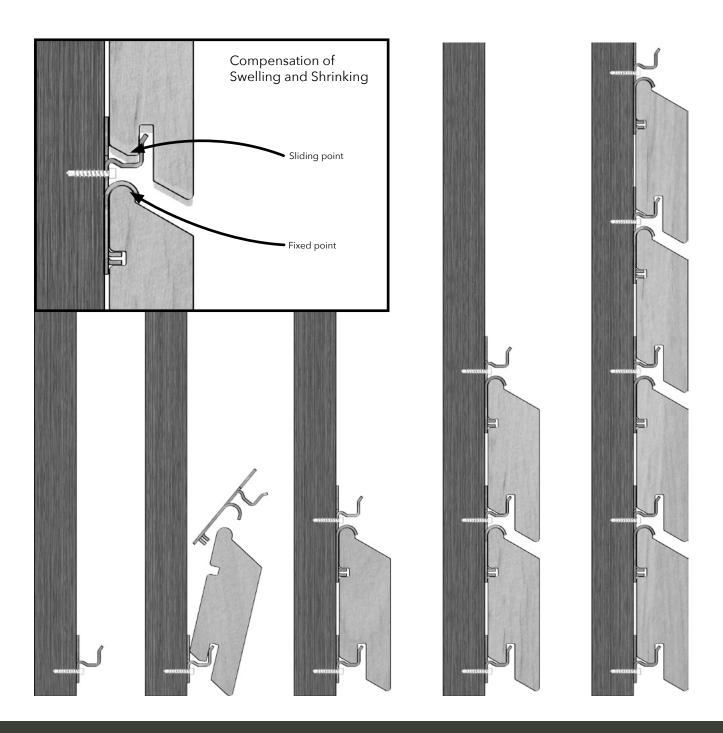
TIGADETAILS

The facade clip **TIGA** guarantees easy, fast and safe installation.

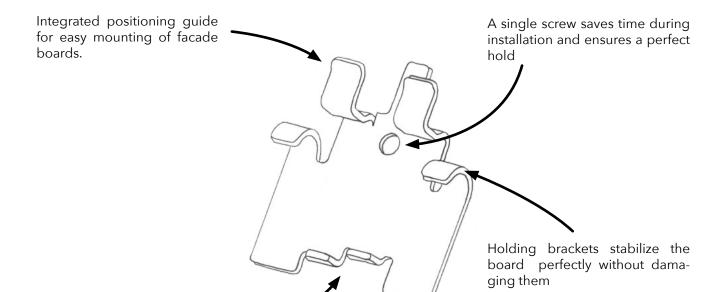
By engaging behind the board using the TIGA concealed fixing the facade surface remains protected from weather impacts.

The positioning guide allows a simple seating for the facade board which automatically permits a uniform gap distance.

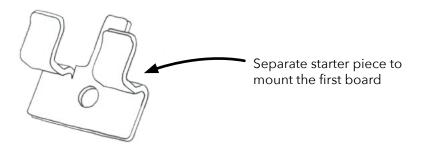
The fastening system is characterized by a sliding and fixed point installation: Natural swelling and shrinking movements are optimally controlled and compensated.



TIGAHIGHLIGHTS



Snap mechanism for intuitive and screwless mounting of the boards

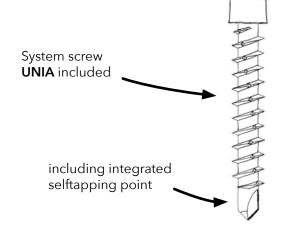


OVERVIEW

Special feature:

Fixing: concealed system Fixing type: sliding and fixed point Space distance: fixed positioning guide Facade board: special TIGA profile according to metal material Fire protection: Alu-zinc or stainless steel A2 Material: start component Alu-zinc or stainless steel A2 Accessories: UNIA drilling cap.: ca. 2 mm thick Aluminium

system screws are always included



TIGA FACADE SYSTEM





Product No.	Description 1	Description 2	Packing Unit
005804002	TIGA facade connector	aluminium zinc	PU 100 PCS
005811000	TIGA facade connector	aluminium zinc	PU 400 PCS
005812000	TIGA facade connector	aluminium zinc	PU 800 PCS
006202002	TIGA S facade connector, starter piece	aluminium zinc	PU 50 PCS

The required UNIA1 system screws $4.2 \times 28 \text{ mm}$ and instructions are included in every package



Product No.	Description 1	Description 2	Pack Un	
006004000	TIGA2 facade connector	stainless steel A2	PU 100	PCS
006011000	TIGA2 facade connector	stainless steel A2	PU 400	PCS
006012000	TIGA2 facade connector	stainless steel A2	PU 800	PCS
006302000	TIGA2 S facade connector, starter piece	stainless steel A2	PU 50 P	cs

The required UNIA1 system screws $4.2 \times 28 \text{ mm}$ and instructions are included in every package